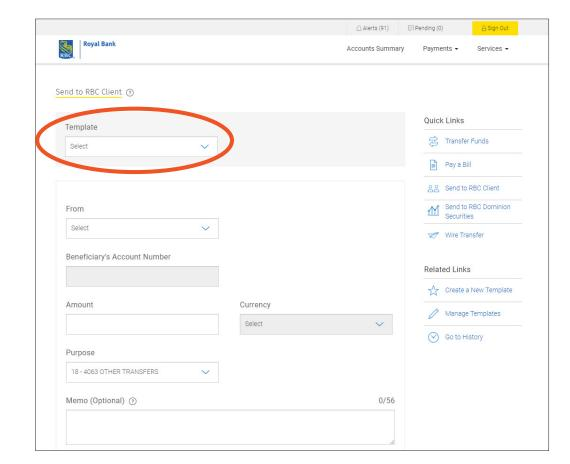
ROYAL BANK OF CANADA HOW TO MAKE A PAYMENT

See below instructions for paying your policy premium online at Royal Bank of Canada using their online banking services.

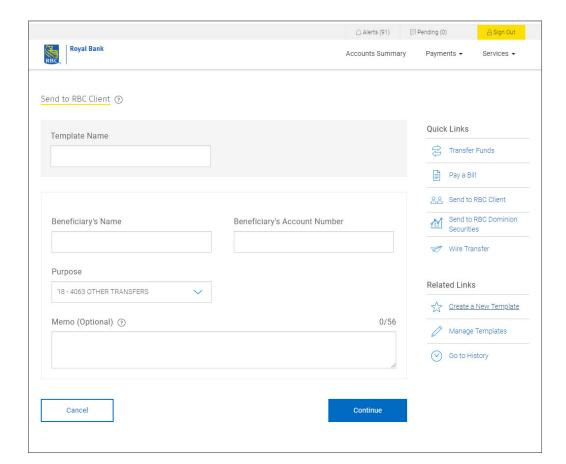
STEP

- Login to RBC Online banking, then select
 Send to RBC Client
- Create a new
 Template for Colina –
 Select Create a New
 Template



STEP 2

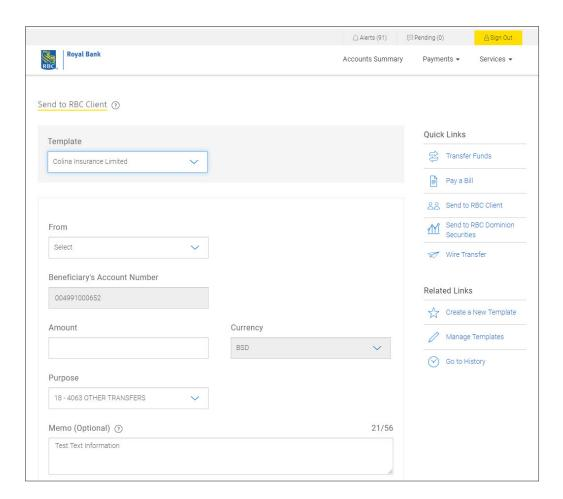
- Fill in Template
 - > Template Name Colina
 - Beneficiary's Name –
 Colina Insurance Limited
 - > Beneficiary Account Number -004991000652



STEP 3

 After Template is established – enter payment amount and send.

Send a screenshot of your payment to payments@colina. com for proper reconciliation.



Save time, pay online. For help, contact us at customercare@colina.com.



